

Clean Water. Quality Life.

Upper Eagle Regional Water Authority (UERWA) is pleased to present this Consumer Confidence Report, which details the quality water and services we deliver to you every day. Our constant goal is to provide you with a safe and dependable supply of drinking water. The UERWA system is interconnected with the Eagle River Water & Sanitation District (ERWSD) public water system. For more information about your drinking water, please see both entities' water quality data reports, available online at **uerwa.org**.




For most of the year, we treat surface water from the Eagle River at our Avon treatment plant, which can produce up to 10 million gallons per day, and from our Edwards treatment plant, which can produce up to 5 million gallons per day. The system is supplemented with four wells in the Eagle River Alluvial Aquifer in the Edwards area, which can produce up to 2.3 million gallons per day. The Ranch (west) side of Cordillera runs seven small wells which can produce approximately

0.65 million gallons per day to supplement that area. A connection to ERWSD's water system through Dowd Junction can also supply treated water to the area.

It is important that our valued customers be informed about their water utility. Please contact the Customer Service department at **(970) 477-5451** with questions about this report or to schedule a tour of our facilities.

Federal regulations require that this report be distributed to all UERWA and ERWSD water customers. Our goal is to provide you with safe and high-quality drinking water. **UERWA's and ERWSD's drinking water meets or surpasses all federal and state drinking water standards.**





What's in your water before we treat it?

The sources of drinking water (both tap water and bottled water) include rivers, lakes, streams, ponds, reservoirs, springs, and wells. As water travels over the surface of the land or through the ground, it dissolves naturally occurring minerals and, in some cases, radioactive material, and can pick up substances resulting from the presence of animals or from human activity. Contaminants that may be present in source water include:

Microbial contaminants, such as viruses and bacteria that may come from sewage treatment plants, septic systems, agricultural livestock operations, and wildlife.

Inorganic contaminants, such as salts and metals, which can be naturally-occurring or result from urban stormwater runoff, industrial or domestic wastewater discharges, oil and gas production, mining, or farming.

Pesticides and herbicides that may come from a variety of sources, such as agriculture, urban stormwater runoff, and residential uses.

Organic chemical contaminants, including synthetic and volatile organic chemicals, which are byproducts of industrial processes and petroleum production, and also may come from gas stations, urban stormwater runoff, and septic systems.

Radioactive contaminants that can be naturally occurring or be the result of oil and gas production and mining activities.

In order to ensure that tap water is safe to drink, the U.S. Environmental Protection Agency (EPA) and the Colorado Department of Public Health and Environment (CDPHE) prescribe regulations limiting the amount of certain contaminants in water provided by public water systems. The U.S. Food and Drug Administration regulations establish limits for contaminants in bottled water that must provide the same protection for public health.

Our facilities are designed to treat for known contaminants in our watershed, and to meet or surpass federal and state requirements. Please contact the Customer Service department at (970) 477-5451 to learn more about our water supply system or with questions about any of the information presented.



Important Health Information

Some people may be more vulnerable to contaminants in drinking water than the general population.

Immuno-compromised persons such as persons with cancer undergoing chemotherapy, persons who have undergone organ transplants, people with HIV/AIDS or other immune system disorders, some elderly, and infants can be particularly at risk from infections. These people should seek advice about drinking water from their health care providers. EPA and U.S. Centers for Disease Control guidelines on appropriate means to lessen the risk of infection by Cryptosporidium and other microbial contaminants are available from the Safe Drinking Water Hotline (1-800-426-4791).

All drinking water, including bottled water, may reasonably be expected to contain at least small amounts of some contaminants. The presence of contaminants does not necessarily indicate that the water poses a health risk. More information about contaminants and potential health effects can be obtained by

calling the EPA's Safe Drinking Water Hotline (1-800-426-4791) or by visiting epa.gov/ground-water-and-drinking-water.

If present, elevated levels of lead can cause serious health problems (especially for pregnant women and young children). It is possible that lead levels at your home may be higher than other homes in the community as a result of materials used in your home's plumbing. If you are concerned about lead in your water, you may wish to have your water tested. When your water has been sitting for several hours, you can minimize the potential for lead exposure by flushing your tap for 30 seconds to 2 minutes before using water for drinking or cooking. Additional information on lead in drinking water, testing methods, and steps you can take to minimize exposure is available from the Safe Drinking Water Hotline (1-800-426-4791) or at epa.gov/safewater/lead.



Source Water Assessment & Protection

UERWA continuously monitors its water sources and is committed to delivering finished drinking water of the highest quality. Our source water area includes two surface water treatment facilities and 11 groundwater wells. Potential sources of contamination in our source water area include: above ground, underground, and leaking storage tank sites; existing/abandoned mine sites; EPA hazardous waste generators; EPA abandoned contaminated sites; EPA superfund sites; EPA chemical inventory/storage sites; permitted wastewater discharge sites; high and low intensity residential; commercial/industrial/transportation; urban recreational grasses; quarries/strip mines/gravel pits; pasture/hay; septic systems; row crops; road miles; other facilities; and deciduous, evergreen, and mixed forests. A source water assessment has been completed by the State of Colorado. Consumers can obtain a copy of this assessment by going to the state's Source Water Assessment and Protection website at: https://www.colorado.gov/pacific/cdphe/swap-assessment-phase or by contacting the Customer Service department at (970) 477-5451.

The Source Water Assessment Report provides a screening-level evaluation of potential contamination that could occur. It does not mean that the contamination has or will occur. We can use this information to evaluate the need to improve our current water treatment capabilities and prepare for future contamination threats. This can help us ensure that quality finished water is delivered to your homes. UERWA is currently using the source water assessment results to develop a comprehensive Eagle River Watershed Source Water Protection Plan to help us further protect our community's valuable drinking water sources.



202

Water Quality Testing Results

water according to federal and state laws. The table below shows all detections found in the period of **January 1 to December 31, 2021**, unless otherwise noted. All are below allowed levels. The table below only lists detected contaminants; those **that were tested for, but not detected**, include all synthetic organic, inorganic, and volatile organic contaminants regulated under the Safe Drinking Water Act.

UERWA routinely monitors for contaminants in your drinking

The State of Colorado requires us to monitor for certain contaminants less than once per year because the concentrations of these contaminants are not expected to vary significantly from year to year, or the system is not considered vulnerable to these types of contamination. Therefore, some of our data, though representative, may be more than one year old. Also, if only one sample was required then the range and level detected will be listed with only a single value.

MICROBIOLOGICAL CONTAMINANTS	VIOLATIO	ON SAMPLE FREQUENC	Y		MCL OR 1	T REQUIREME	NT			MCLG	LEVEL	. DETECTE	D UNIT	rs	LIKELY SOURCE OF CONTAMINATION	
Total Coliform Bacteria	No	Monthly	System	System collects < 40 samp		ples: 1 positive monthly sample.				0	0		Abser Pres		Naturally present in the environment	
Fecal Coliform & E. Coli	No	On Positiv Total Colifo		on occurs wher re total coliform	n a routine s positive an	sample and a re d one is also feca	peat samp al coliform	ple, in any give or E. Coli positi	en ive.	0		0	Abse or Pre		Human and animal fecal waste	
Turbidity- Avon Drinking Water Facility	No	Continuou	s Maximur	n 1 NTU for any	/ single me	asurement.				N/A	Hig measure	hest single ment 0.15 (N	1ay) NT	U	Soil runoff	
Turbidity- Avon Drinking Water Facility	No	Continuou	s In any m	onth, at least 9	95% of sam	ples must be be	elow 0.3 N	NTU.		N/A	100% TT i	equirement	met %		Soil runoff	
Turbidity- Edwards Drinking Water Facil	No	Continuou	s Maximur	n 0.5 NTU for a	any single r	measurement.				N/A		nest single ment 0.21 (J	une) NT	U	Soil runoff	
Turbidity- Edwards Drinking Water Facili	No	Continuou	s In any m	onth, at least 9	95% of sam	ples must be be	elow 0.1 N	TU.		N/A	99% TT I	met %		Soil runoff		
COPPER & LEAD CONTAMINANTS	EXCEEDS AL	SAMPLE DATE		RCENTILE	MCLG	90TH PERCE		DETECTED SAMPLE SIT	ES ABOV	E AL		AMPLE L Size	IKELY SOURCE	OF CC	NOTAMINATION	
Copper	No	July - Dec. 202	ı	1.3	1.3	0.25			0		ppm	60 C	orrosion of hous	ehold (plumbing systems, erosion of natural deposits	
Lead	No	July - Dec. 202	ı	15	0	1.7			0		ppb	60 C	Corrosion of household plumbing systems, erosion of natural deposits			
TREATMENT DISINFECTION	VIOLATION	SAMPLE FREQUENCY	TT REQL	IREMENT	MRDL	SAMPLES		DETECTED	RANGE	UNIT		IPLE L ZE	IKELY SOURCE	OF CC	ONTAMINATION	
Chlorine in the distribution system	No	Monthly		an 1 sample 0.2 ppm	4.0		0	0	.59 - 1.97	ppn	n 320/	year V	Vater additive us	ed to c	control microbes	
ORGANIC & INORGANIC CONTAMINANTS	VIOLATION	SAMPLE DATE	MCL	P	ICLG	AVERAG	VEL DET	ECTED RANGE	U	INITS	SAMPLE SIZE	LIKELY	SOURCE OF CO	NTAM	INATION	
Barium	No	July 2021	2		2	0.06		0.046 - 0.06	69 I	ppm	3		ge of drilling was al deposits	stes; d	ischarge from metal refineries; erosion	
Fluoride	No	July 2021	4		4	0.47		0.09 - 0.72	2 1	ppm	3				ater additive which promotes strong teeth; luminum factories	
Nitrate	No	April & July 2021	10		10	1.11		0.23 - 2.2		ppm	5		rom fertilizer us al deposits	e; leac	hing from septic tanks, sewage; erosion	
Sodium	N/A	July 2021	which are nor contaminants	n has secondary s -enforceable guid that may cause c ects, but no healt	delines for osmetic or	10.83		8.1 - 15	1	ppm	3		of natural depos ater treatment e		ad salt; water treatment chemicals; is	
DISINFECTION BYPRODUCT CONTAMINANTS	VIOLATION	SAMPLE FREGUENCY	ACL MCLG	LRAA AVG.	LRAA F	RANGE INDI		SAMPLE AVG.	. INDI	VIDUAL S	AMPLE RANG	GE UNIT	'S SAMPLES	IZE	LIKELY SOURCE OF CONTAMINATION	
Total Trihalomethanes	No	Quarterly	80 N/A	35.72	17.23	- 45.5	39.	.42		5.7	- 72	ppk	16		Byproduct of drinking water disinfection	
Total Haloacetic Acids	No	Quarterly	60 N/A	17.11	7.18 - 1		21.81			BDL - 76		ppb	16		Byproduct of drinking water disinfection	
DISINFECTION BYPRODUCT PRECURSOR CONTAMINANT	VIOLATION	SAMPLE FREQUENCY	TT REQUIR	EMENT		LEVEL DETECT	TT RA	NGE	GE UNITS SAMPLE SIZE LIKELY SOURCE OF CONTAMINATION							
Total Organic Carbon	No	Quarterly	Ratio ≥	1.0	1	.2	1.0 - 1	1.39	Ratio 4 Naturally present in the environment							

Total organic carbon has no health effects. However, total organic carbon provides a medium for the formation of disinfection byproducts. These byproducts include trihalomethanes (THMs) and haloacetic acids (HAAs). Drinking water containing these byproducts in excess of the MCL may lead to adverse health effects, liver or kidney problems, or nervous system effects, and may lead to an increased risk of getting cancer.

TERMS & ABBREVIATIONS

The following definitions explain the many terms and abbreviations, which may be unfamiliar, that are used in this report.

Action Level (AL): The concentration of a contaminant, if exceeded, triggers treatment or other requirements a water system must comply with.

Average (x-bar): Typical value.

Below Detection Level (BDL):
See "Non-Detects"

Compliance Value: Single or calculated value used to determine if regulatory contaminant level (e.g. MCL) is met. Examples of calculated values are the 90th Percentile, Running Annual Average (RAA) and Locational Running Annual Average (LRAA).

Gross Alpha: Gross alpha particle activity compliance value. It includes radium-226, but excludes radon 222, and uranium.

Health-Based: A violation of either a MCL or TT.

Maximum Contaminant Level (MCL):

The "maximum allowed" is the highest level of a contaminant that is allowed in drinking water. MCLs are set as close to the MCLGs as feasible using the best available treatment technology.

Maximum Contaminant Level Goal (MCLG): The "goal" is the level of a contaminant in drinking water, below which there is no known or expected risk to health. MCLGs allow for a margin of safety.


Maximum Residual Disinfectant Level (MRDL): The highest level of a disinfectant allowed in drinking water. There is convincing evidence that addition of a disinfectant is necessary for control of microbial contaminants.

Maximum Residual Disinfectant Level Goal (MRDLG): The level of a drinking water disinfectant, below which there is no known or expected risk to health. MRDLGs do not reflect the benefits of the use of disinfectants to control microbial contaminants.

Nephelometric Turbidity Unit (NTU):

A measure of the clarity of water. Turbidity in excess of five NTU is just noticeable to the average person.

90th Percentile: 90% of results are below this number.



Non-Detects (ND) or Below Detection Level (BDL): Laboratory analysis indicates that the constituent is not present ("<" Symbol for less than, the same as ND or BDL).

Non-Health-Based: A violation that is not a MCL or TT.

Parts per million (ppm) or Milligrams per liter (mg/L): One part per million corresponds to one minute in two years or one penny in \$10,000.

Parts per billion (ppb) or Micrograms per liter (μg/L): One part per billion corresponds to one minute in 2,000 years, or one penny in \$10,000,000.

PicoCuries per Liter (pCi/L):

A measure of radioactivity in water. **Range (R):** Lowest value to the

highest value.

Running Annual Average (RAA):
An average of monitoring results for

the previous 12 calendar months. **LRAA** is a locational RAA specific to a monitoring site.

Sample Size (n): Number or count of values (i.e. number of water samples collected).

Treatment Technique (TT): A required process intended to reduce the level of a contaminant in drinking water.


Variances and Exemptions: State permission not to meet an MCL or a treatment technique under certain conditions.

Violation: Failure to meet a Colorado Primary Drinking Water Regulation.

VIOLATIONS

UERWA received one non-health-based violation in 2021 due to inadequate verification of its continuous chlorine monitoring instrumentation. Specifically, verification grab-sample checks had not been performed at the required frequency at one treatment site for the first five months of 2021. UERWA has improved its quality assurance and operating procedures to assure that instrument verification checks are performed at the required frequency at all sites. These procedural changes have been implemented, deemed acceptable to CDPHE, and the violation has been resolved. Please share this information with all other people who drink this water, especially those who may not have received this notice directly (for example, people in apartments, nursing homes, schools, and businesses). You can do this by posting this notice in a public place or distributing copies by hand or mail.

Providing efficient, effective, and reliable water utility services in a manner that respects the natural environment



PRESORT STD.
US POSTAGE
PAID
CPC MAIL

For more information, contact Customer Service at (970) 477-5451 or go to uerwa.org. 🔰 @VailCOwater



When Can I Water?

- · Adhere to the **odd/even** outdoor water use schedule based on the last digit in your street address.
- \cdot Watering day is from midnight to midnight.
- Properties with both odd and even numbered street addresses should contact Customer Service to determine the best watering schedule.
- · Hoses must have water-saving shutoff nozzles to prevent free-running water.
- · Swimming pools are limited to one filling per year, unless draining for repairs is necessary.
- · Water shall be used for beneficial purposes only.

DAY	ADDRESSES THAT MAY WATER	TIMES		
Monday —	NO OUTDOOR WAT	ER USE		
Tuesday	Odd	Before 8 a.m. or After 6 p.m. (MIDNIGHT TO 8 A.M. OR 6 P.M. TO MIDNIGHT)		
Wednesday	Even			
Thursday	Odd			
Friday	Even			
Saturday	Odd			
Sunday	Even			

Sign up for WaterSmart at **erwsd.watersmart.com** for free tools to manage and understand water use and bills.

OPERATIONS & MANAGEMENT

Your Public Water System is owned by Upper Eagle Regional Water Authority, a local government formed by intergovernmental contract. UERWA, a quasi-municipal corporation and political subdivision of the state of Colorado, is organized pursuant to the Water Authority Act.

UERWA provides water service to its six Member Entities (the metropolitan districts of Arrowhead, Beaver Creek, Berry Creek, EagleVail, and Edwards, along with the town of Avon) and to Bachelor Gulch and Cordillera. Operation and maintenance of the water system is provided by ERWSD through an Operations Agreement.

Each Member Entity appoints one director to the six-member board of directors to set policy and oversee operations, which are provided by ERWSD. Board meetings are open to the public and are generally scheduled for the fourth Thursday of each month. The board meeting schedule and other UERWA information is available at **uerwa.org** or by calling (970) 477-5451.